

Big Brother

Topic: Family relationships Curriculum link: Society and Environment; Personal Development; Visual Arts; Mathematics Text type: Recount Reading level: 3 Word count: 49 High-frequency words: I, can, my, big, with, a, too Vocabulary: brother, run, dig, draw, play, hide-and-seek, read, book, here, little Possible literacy focus: Gathering literal and inferential meaning from texts. Developing fluency and phrasing.

Follow-up activities

Brothers and sisters

Have children cut out pictures from magazines that show brothers and sisters playing together or caring for each other. They can stick them onto a large sheet of paper and write labels underneath each picture: play, draw, read, sit together.



Role-play

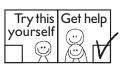
Children could work in groups of three to act out the book. One child reads the book while the other two role-play the actions. The children take turns to be the reader.

First sound

Ask the children to find any words in the book that start with the letter 'b'. List these on a chart. Ask: What sound do these words start with? What letter represents these sounds? Have children read through other familiar books

to find and record other words that start with 'b'.

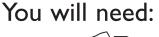
TV show



- 1. Choose one person in your group to be a television interviewer. Everyone else will be guests on the show.
- 2. Write down questions that the interviewer might ask about having brothers and sisters. For example: How many brothers and sisters do you have? How old are they? What do you like about them?
- 3. The television interviewer asks each person questions about their family.
- 4. Make props to make the TV show look great!









magazines and catalogues

- 1. Find pictures of things that start with 'b'.
- 2. Cut and paste on paper.






scissors

paper g

glue



Name

Cloze

Finish the sentences.

l can run with my big brother.	
I dig with big brother.	
I can draw my brother.	
can play hide-and-seek with big brother.	
I read a book my big brother.	Big Animal Bools

Instructions Ask children to fill in the missing words.

© Eleanor Curtain Publishing

Name

Starting sound

Colour in all the things that start with the same sound as 'book'.



Instructions After completion, children can draw some other things that start with this sound on the back of the sheet.